


H1 2023

Investor Presentation



Disclaimer



This Investor Presentation has been prepared by Dubai Financial Market PJSC ("DFM" or the "Company") for investors, solely for informational purposes.

The information contained herein has been prepared to assist prospective investors in making their own evaluation of the Company and does not purport to be all-inclusive or to contain all the information a prospective or existing investor may desire. In all cases, interested parties should conduct their own investigation and analysis of the Company and the data set forth in this information.

This presentation may contain statements that are not historical facts, referred to as "forward looking statements." The Company's actual future results may differ materially from those suggested by such statements.

No representation or warranty is made by DFM or any of its advisers, agents or employees as to the accuracy, completeness or reasonableness of the information in this presentation or provided in connection with it. No information contained in this presentation or any other written or oral communication in connection with it is, or shall be relied upon as, a promise or representation and no representation or warranty is made as to the accuracy or attainability of any estimates, forecasts or projections set out in this presentation. No liability will attach to DFM, with respect to any such information, estimates, forecasts or projections. Unless otherwise stated, DFM owns copyright on the information contained herein. The information may not otherwise be reproduced and must not be distributed or transmitted to any other person or used in any way without the express approval of DFM.

Please note rounding differences may appear in the presentation.

Economic Highlights

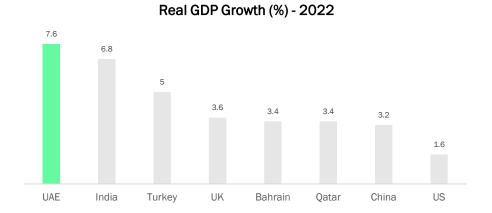
- GCC economies continuing to grow in non-oil sectors against a backdrop of higher borrowing costs, weaker global growth and lower oil prices according to regional PMI data for June.
- The S&P Global UAE headline PMI rose to 56.9 in June from 55.5 in May and is the highest reading in four years.
- Dubai was ranked the best global tourist destination for 2023, welcoming more than
 8.5 million visitors in the first half of the year.
- Real estate sector in Dubai recorded exceptional growth with total transactions reaching AED 285 billion.
- DFMGI rose in the first half of 2023, with its index rising 14% closing at 3,792 points.



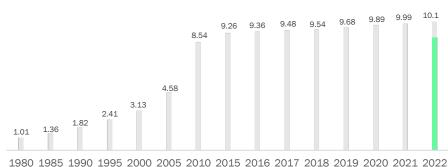
Source: Dubai Media Office, Emirates NBD Research



UAE holds strong amidst global turmoil with continued positive momentum



UAE Population Growth (in millions) - supported by social reforms expats out of total population 2022



Global Growth in GCC Economies (%)



UAE PMI - non-oil sector growth remains strong in June



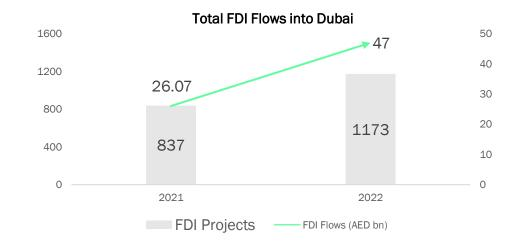
Near-term economic growth supported by rebound in domestic activity

Dubai's Economy

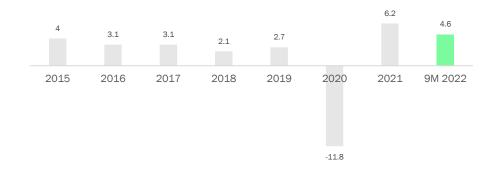
- Dubai's GDP grew 4.6% year-on-year to AED 307.5bn during the first nine months of 2022 compared with the same period last year.
- Dubai retains its position as the world's top destination for FDI projects. Dubai ranked #1
 leading destination city globally [out of 183 cities ranked] for greenfield FDI projects in 2022,
 with 837 announced greenfield FDI projects.

Dubai Economic Agenda D33

- Dubai revealed an AED 32 trillion economic plan at the start of the year that includes 100
 transformative projects and doubling foreign trade and investment over the next 10 years to
 improve its standing as a global financial hub.
- Foreign trade is expected to reach AED 25.6 trillion by 2033 as Dubai adds to its global partners. The emirate is also looking to attract AED 60billionn/annum in FDIs, and to boost manufacturing and logistics sector as part of the plan.
- Government spending is forecasted to rise to AED 700bn over the next decade from AED 512bn the previous decade. A key part of the plan is to support the growth of 30 companies to become unicorns in the next 10 years.



Dubai GDP Growth (%)



Source: Arqaam,, Dubai Statistics Center Q3 2022 as per the latest available data, some GDP growth percentages were revised due to a new national account series issued by the Dubai Statistics Center. Dubai Economy & Tourism, Dubai Media Office – October 2022



Dubai growth driven by a well diversified economy and strong trade activity

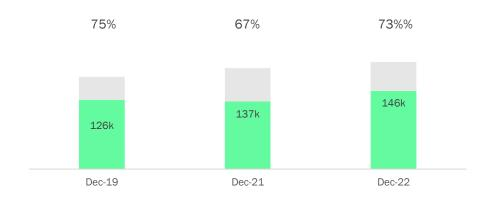
Tourism & Hospitality

- Dubai received 14.36 million international visitors in 2022, 30% of which visited in Q4. 2022 recorded nearly twice the total number of visitors who arrived in 2022.
- Hotel demand skyrocketed towards the end of the year in Dubai and Abu Dhabi on the back of multiple events in the region including Formula 1 event in the UAE's capital and the FIFA World Cup in Qatar.
- Hotel occupancy also exceeded 2019 levels reaching 84.4% in Feb'23 (cumulative) compared to 84.2% in Feb'19 despite the 26% increase in room inventory.

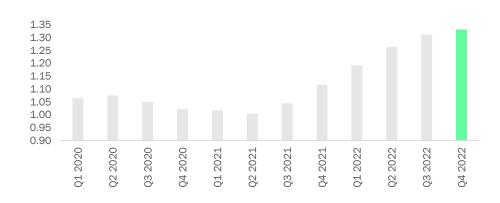
Real Estate

- Dubai remains one of the world's most attractive investment destinations, due to the UAE's stable economy, strong financial fundamentals and ability to find growth opportunities
- Activity in the Dubai property market in Q4 2022 reached historic highs, as the value
 of transactions reached AED 214bn, up 169% Q-o-Q, while the number of
 transactions increased by 52% Q-o-Q to 36,016.
- Residential property sale prices in Dubai increased on average by 18.3% Y-o-Y in Q4 2022, while rents increased by 4.7% over the same period. The implied rental yield stood at an average of 3.2% in Q4 2022.

Dubai Average Occupancy (%) out of Total Available Rooms



Average Dubai Residential Unit Sale Prices (AED millions)



Source: DLD, UAE Central Bank Quarterly Economic Review, Arqaam

Sector representation of Dubai's GDP vs DFM

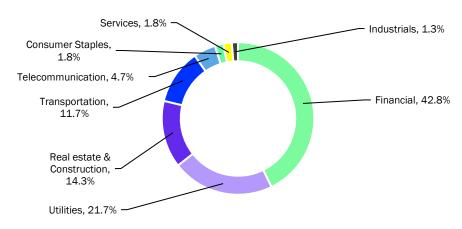
DFM IPOs pipeline aims to reflect Dubai's GDP Mix

- Unlike the economy, the DFM market is dominated by the Financial, Real Estate and Construction sector, and the utilities sector. The first two sectors collectively represent 25.9% of the economy vs. 57.1% of the market capitalisation, by end of Q3 2022
- This represents significant opportunities for DFM as there is a diversified pool of sectors and companies to be listed in the future, and a significant opportunity for issuers since investors are looking for diversified sectors to invest in.

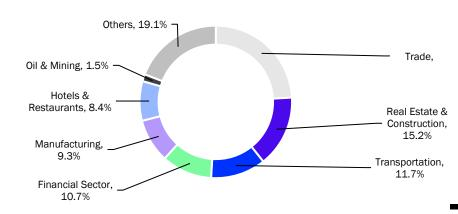
Diversification Opportunity

DFM offers an appealing pool of stocks backed by net dividend yields, offering
exposure to the growing economy, with a target population of 5.8m by 2040 (CAGR of
3%); state-controlled companies hand out high payouts, while private companies
offer deep value and superior untaxed dividend yields, despite more moderate
payouts.

DFM Sector Breakdown by Market Cap - Q3 2022



Dubai Real GDP Mix - Q3 2022



Source: Dubai Statistics Center Preliminary Estimates Q3 2022 as the latest available data.

Figures may not add up to 100% due to rounding



H1 2023 DFM key highlights

Performance	652bn AED Total market capitalization	+14 % Increase in DFMGI	46bn AED Total traded value
Invoctoro	25,699 New Investors	1mn+ Total DFM investor base	57% Institutional investors trading share
Investors	74% Of new investors are foreign	20% Foreign ownership of market cap	48% Foreign investors trading share
Listings	66	157	136 bn AED

Listed bonds & Sukuk,

valued USD 116 billion

(DFM and Nasdaq Dubai)

Number of listed companies

(DFM and Nasdaq Dubai)

Total funds raised

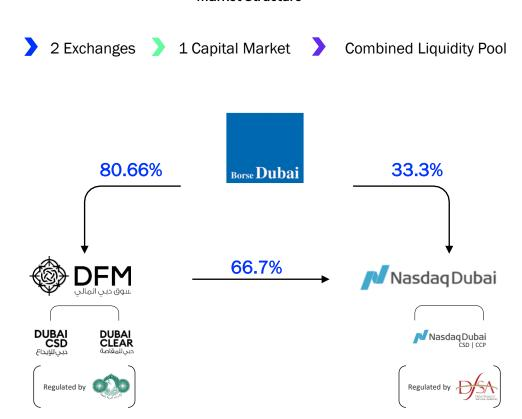
(since inception)

DFM at a glance

- In 2007, became the 1st regional exchange to be publicly listed.
- Established in 2000 as a government owned exchange and the first Shari'a-compliant exchange globally providing primary and secondary market services to investors and issuers.
- Integrated operations: DFM leverages integrated operations with its subsidiary Dubai Central Clearing and Depository and its sister exchange Nasdaq Dubai to seamlessly connect various market participants locally, regionally, and globally.
- Two Regulators: Securities and Commodities Authority regulates DFM and Dubai Financial Services Authority regulates Nasdag Dubai.



Market Structure



dfm.ae

Our strategic priorities

Listings

& product diversification

- Leveraging the exchanges flexible and diversified listing options.
- Diversified product offering that includes Equities, Fixed income instruments, derivatives and ETFs.

Advance operational efficiency

- · Automation of core post-trade processes.
- Same day execution of 80% of nonexchange related internal processes.
- Maintain a robust regulatory and compliance framework for DFM and its subsidiaries.

Enhance market accessibility

- Increase the number of members providing fintech solutions, General Clearing Members and Market Makers as well as Direct Market Access (DMA).
- Attract new investors with focus on the youth via digital channels.

Nurture talent & performance

- Aligning performance development framework to corporate performance targets.
- Develop and empower future capital markets specialists through our Future Leaders Program.







The destination to tap into Dubai's Capital Market

Listing Options

Any type of company. From anywhere in the world. We offer a myriad of solutions to list and raise capital. Based in a global capital market hub, Dubai is a destination for entrepreneurs at the forefront of technology and innovation



Established Company

For enterprises looking to accelerate growth, diversify wealth or access capital



Family Business

Privately held local businesses looking to secure generational transitions and access capital



Free zone Company

Ambitious companies based in UAE free zones



Dual Listing

Companies listed on another market looking expand investor reach and enhance profile



SMEs

Small & medium businesses with minimum financial record of 1 year



Private Company

Enterprises looking to expand their business and raise their profile without an IPO

Asset Classes

Access to a secure, liquid and transparent market, with access to a pool of over 1 million individual and institutional investors from around the world.

Equities

- REITs
- Sukuk & Bonds
- ETFs

Derivatives

Funds

Post-Trade Services

Wide range of value-added services. Our continuous focus on enhancing infrastructure enables a streamlined and efficient process to access the market.

CCP

Dividend Distribution

Depository

iVestor

SLB

- AGM Management
- Regulated Short-selling
- IPO Platform

dfm.ae

Attracting investors through index representation



Index Inclusion

All major index providers cover stocks listed on DFM in their relevant local, regional and international indices. Inclusion into additional indices can provide a number of benefits for issuers:

- Exposure to new type of investment; passive as well as active prominent international funds.
- Enhancing visibility to international investors.
- Enhanced valuations.
- Optimal shareholders mix and diversified investor base.



- MSCI UAE
- MSCI GCC Countries
- MSCI Emerging Market



- FTSE Nasdaq Dubai
- FTSE Emerging
- FTSE Global Equity Shari'a

S&P Global

- S&P UAE Price
- S&P UAE Domestic Shari'a
- S&P Emerging Middle East & Africa

D | DOW JONES

- Dow Jones GCC
- Dow Jones MENA
- Dow Jones Sustainability



- DFM General Index
- DFM Shari'a

Paving the path to ESG practices and their role in the capital markets


COP 28

The 2023 UN Climate Change Conference will convene from 30 November to 12 December 2023 in Dubai, at Expo City. The first Global Stock take of the implementation of the Paris Agreement will conclude at COP 28. Each stock take is a two-year process that happens every five years, with the aim of assessing the world's collective progress towards achieving its climate goals. The UAE has made significant progress on climate initiatives and plans to prioritize low-carbon investments with greater consideration of emission reduction.

Key Agenda

- AED 100 billion green fund to make Dubai an environment-friendly city with the least carbon footprint in the world by 2050.
- Mohammed bin Rashid Al Maktoum Solar Park is expected to be the largest singlesite solar park in the world by 2050.
- The Dubai and Sharjah 'Sustainable Cities' are the first fully operational sustainable communities in the Middle East.
- UAE leads in ESG reporting to drive market transparency and meet growing investor demands.

SDGs Global 2022 Ranking



Highlights

- In 2022, 98% of DFM-listed companies have developed sustainability reports for the financial reporting year 2021, complying with SCA"s mandate for ESG disclosure.
- Developed our second ESG guide to support ESG reporting journey of DFM-listed companies.
- FTSE4Good Constituent: FTSE Russell's December 2022 review confirms that DFM remains a constituent.
- DFM is a member of the United Nations Sustainable Stock Exchanges Initiative.

Source: Sustainable Development Report 2022

Record IPO activity & growing pipeline

2022 Key Highlights

AED 31 billion

AED 670 billion

18x - 49x

Capital Raised

Demand Received

Oversubscription Range









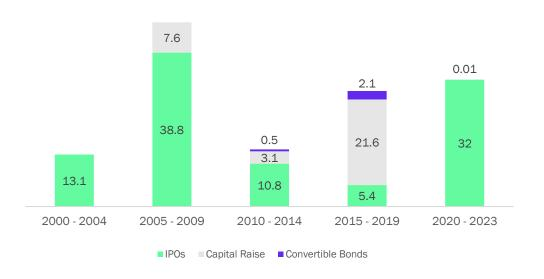


H1 2023 Listings

Al Ansari Financial Services completed its IPO successfully in March 2023 and listed on 6 April 2023.



Capital Raised Since Inception in Dubai



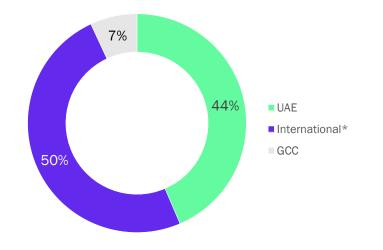


Bringing together regional & international investors

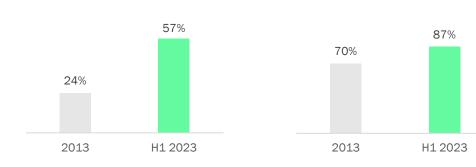
H1 2023 Key Highlights



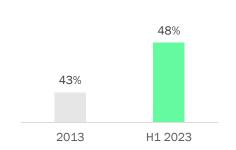
Trading Value Breakdown by Nationality Q1 2023 (%)



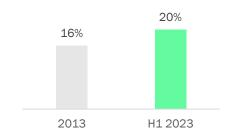
Institutional Investors' Trading Share (%) Institutional Ownership (% of Market Cap)



Foreign Investors' Trading Share (%)

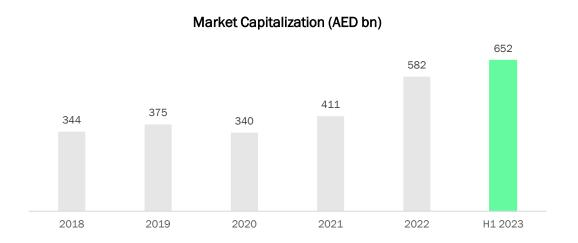


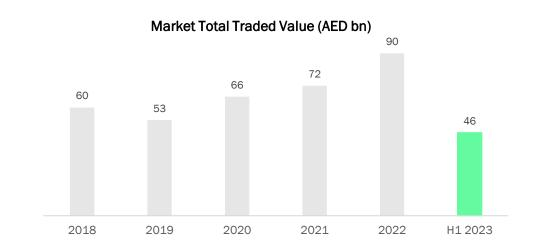
Foreign Ownership (% of Market Cap)

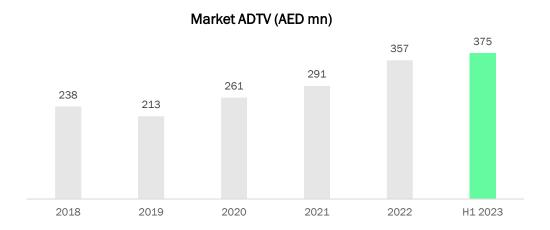


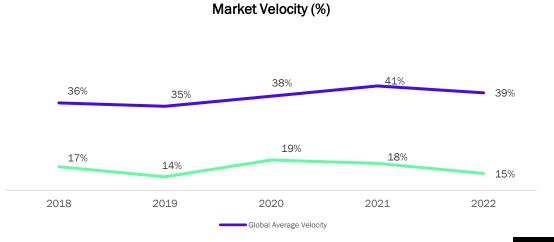


H1 2023 DFM market summary









DFM's sustainability strategy pillars

01

Governance Excellence

- Corporate governance
- Stakeholder engagement
- Business ethics
- Risk management
- Technological risks and cyber threats
- Data privacy and information security
- Executive compensation and incentives
- Anti-corruption, anti-bribery, anti-money laundering









02

Sustainable Capital Market

- ESG disclosure
- Attract new listings
- · ESG products
- Promote ESG among listed companies















03

Positive Social & Environmental Impact

- Talent attraction, development, and retention
- Diversity and inclusion
- · Environmental practices
- Financial literacy and local community development
- Employee health and wellbeing
- Employee engagement and satisfaction
- Climate risk management
- Sustainable supply chain









Sustainable capital market

ESG Index

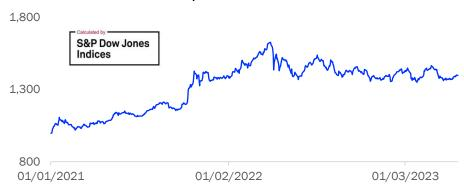
- The S&P/Hawkamah UAE ESG Index launched in 2020. Comprised of 20 listed companies on the UAE exchanges and subject to annual assessment incorporating ESG criteria against which the company's disclosure practices are evaluated by Hawkamah, the S&P's screening partner in the Middle East.
- Inclusion of ESG indices increases the profile of a company for stakeholders and investors and provides public recognition for a company on its ESG practices. As the responsible investment movement continues to grow, one should only expect to see more sustainability-focused capital allocated to companies with better ESG disclosure.

Green & ESG Driven Products

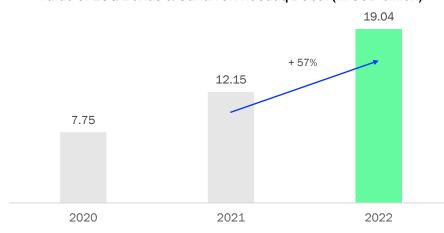
 As the market moves towards greater adoption of ESG convergence, Nasdaq Dubai continues to be the preferred destination for green, sustainable and ESG bonds and Sukuk from the region and across the globe, with a total market value exceeding US\$19 billion in 2022, a 57% increase year on year.



S&P/Hawkamah UAE ESG Index



Value of ESG Bonds & Sukuk on Nasdaq Dubai (in USD billion)



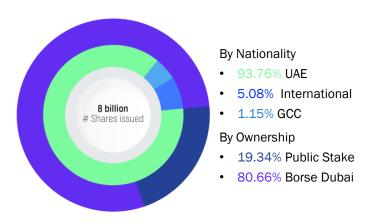
DFM PJSC shareholding & dividends

Dividend Policy

 DFM PJSC adopted a new fixed dividend policy, stipulating that the Company annually distributes a minimum of 50% of its distributable net profit as opposed to the current practice of cash dividend every two years.



Shareholders (As of 30 June 2023)

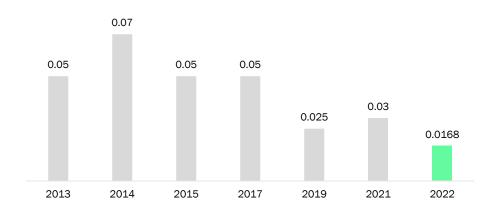




Dividends Payout History (AED millions)



Dividends Per Share (AED)

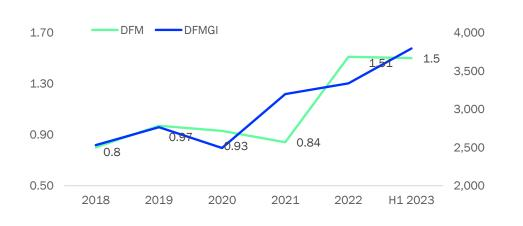


dfm.ae

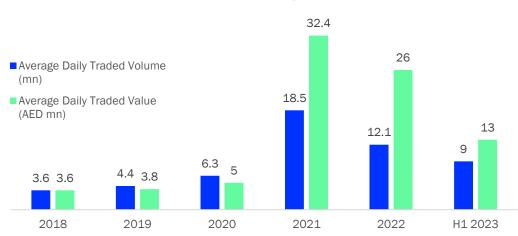


DFM PJSC stock trading activity

DFM PJSC Closing Price Against DFMGI



DFM PJSC Trading Activity



Major Equity Markets Index Performance YTD 30 June 2023



Q2 2023 Key Performance Highlights

- 84% upsurge in H1 2023 net profit to AED 112.2 million.
- Revenue increased by 32% year-on-year to AED 218.1 million in the first half of 2023, from AED 165.4 million last year.
- Total expenses reached AED 105.9 million compared to AED 104.3 million during the same period of H1 2022 with slightly increased by 1.5%.

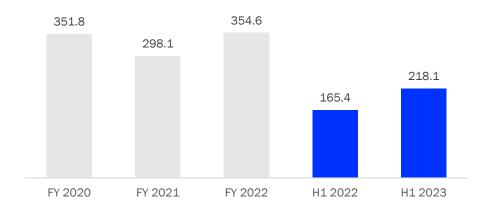




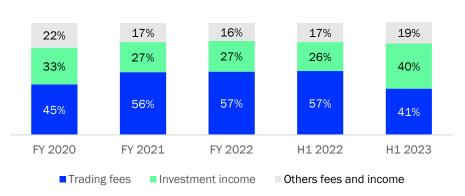


Financial Highlights

Total Revenue (AED mn)

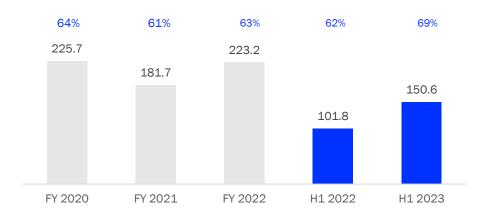


Total Revenue Mix (%)

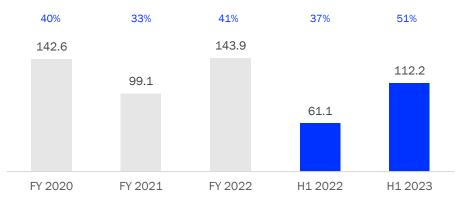


*Investment income includes profit earned on third party deposits.

EBITDA (AED mn) and EBITDA Margin (%)



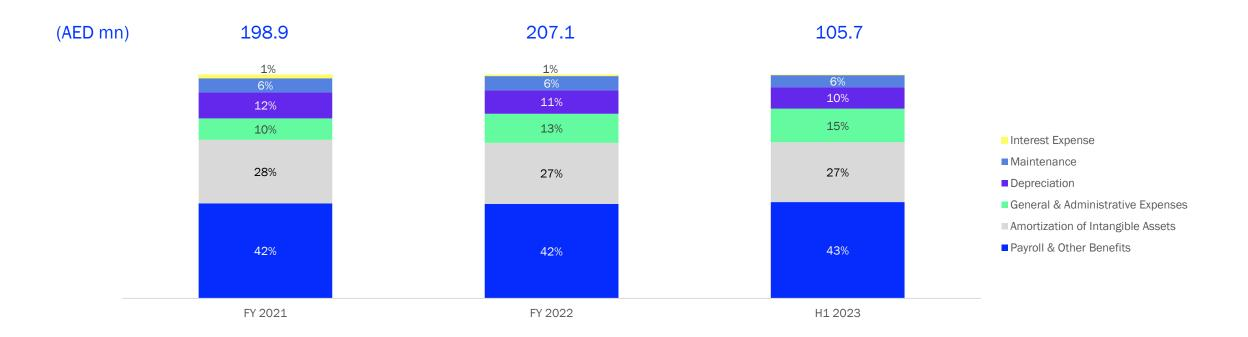
Net Profit (AED mn) and Net Profit Margin (%)





Financial Highlights

Operating Expense Breakdown (%)





Financial Highlights

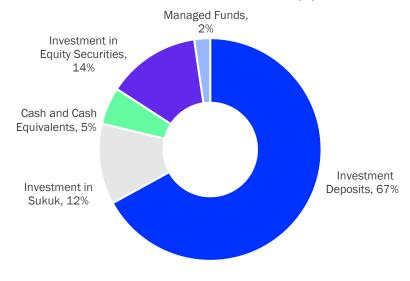
Selected Balance sheet items (AED mn)

	FY 2022	H1 2023
Investment Deposits	2,517	3,017
Financial Assets Measured at FVOCI & amortized cost	1,243	1,241
Goodwill	2,879	2,879
Other Intangible Assets	1,921	1,892
Property and Equipment	320	325
Total Assets	9,494	9,823
Total Equity	7,948	7,934
Total Liabilities	1,546	1,889

Main Financial Assets (AED mn)

H1 2023				
Cash and Cash Equivalents		244		
Investment Deposits		3,017		
Less than 3 Months	665			
Up to 1 Year but More than 3 Months	2,176			
More than 1 Year	176			
Other Financial Assets Measured at Fair Value – (FVTOCI) & amortized cost		1,241		
Investment in Equity Securities	610			
Managed Funds	104			
Investment in Sukuk	527			
Total		4,502		

Main Financial Assets Breakdown (%)



Commentary

- Investment deposits are placed with financial institutions in the UAE, with profit rates ranging from 3.70% to 5.65% per annum.
- Investment in Sukuk in the UAE matures in 4-9 years and carries an average fixed profit rate of 4% per annum.
- 98% of the investments made by DFM are within the UAE.

^{*}Investment income includes profit earned on third party deposits.



Consolidated P&L

For the six months ended

	TOT THE SIX IIIOTHIS CHACA		
(AED'000)	30 Jun 2022	30 Jun 2023	
Income			
Trading commission fees	94,404	89,983	
Brokerage fees	6,828	6,202	
Clearing settlement and depositary fees	13,136	20,515	
Listing and market data fees	4,884	5,905	
Other fees	3,494	7,596	
Operating income	122,746	130,201	
Investment income	30,907	70,791	
Dividend income	9,492	17,012	
Other income	(136)	(113)	
Profit income	2,402	226	
Total investment and other income	42,665	87,916	
Total income	165,411	218,117	
Expenses			
General and administrative expenses	(72,389)	(77,424)	
Amortisation of intangible assets	(28,244)	(28,244)	
Interest expense	(1,289)	(37)	
Operating expenses	(101,922)	(105,705)	
Profit expense	(2,402)	(226)	
Total expenses	(104,324)	(105,931)	
Net profit for the period	61,087	112,186	



CONTACT US

Investor Relations
T: +971 4 305 5447
Email: ir@dfm.ae







Ifmalerts @dubaifinancialmarket





www.dfm.ae

in

Dubai Financial Market

Access our latest sustainability report and ESG disclosure guide

SUSTAINABILITY REPORT 2022 OF DUBAI FINANCIAI MARKET (P.ISC)





